Genie[®] GS[™]-3232 & GS-3246

Specifications

Models	GS-3	232	GS-3	246
Measurements	US	Metric	US	Metric
Working height max indoor ⁽¹⁾	38 ft 1 in	11.78 m	38 ft 1 in	11.78 m
Working height max outdoor ⁽¹⁾	24 ft	7.49 m	28 ft	8.71 m
A Platform height max indoor	32 ft 1 in	9.78 m	32 ft 1 in	9.78 m
A Platform height max outdoor	18 ft	5.49 m	22 ft	6.71 m
B Platform height - stowed	4 ft 4 in	1.32 m	4 ft 4 in	1.32 m
🕒 Platform length - outside	7 ft 5 in	2.26 m	7 ft 5 in	2.26 m
Platform length - outside, extended	10 ft 5 in	3.18 m	10 ft 5 in	3.18 m
Slide-out platform extension deck - length	3 ft	0.91 m	3 ft	0.91 m
D Platform width - outside	32.9 in	0.84 m	3 ft 10 in	1.18 m
Guardrail height	3 ft 7 in	1.10 m	3 ft 7 in	1.10 m
Toeboard height	6 in	15 cm	6 in	15 cm
Machine Height - stowed (folding rails)	8 ft	2.44 m	8 ft	2.44 m
Machine Height - stowed (rails lowered)	6 ft 10 in	2.08 m	6 ft	1.83 m
Length machine - stowed	8 ft	2.44 m	8 ft	2.44 m
Length machine - stowed, extended	10 ft 11 in	3.33 m	10 ft 11 in	3.33 m
🕒 Width	32.2 in	0.82 m	3 ft 10 in	1.18 m
🖰 Wheelbase	6 ft 1 in	1.85 m	6 ft 1 in	1.85 m
Ground clearance (center) - pothole guards retracted	5 in	12 cm	5 in	12 cm
Ground clearance - pothole guards deployed	0.9 in	2.30 cm	0.9 in	2.30 cm

Productivity

0			
2	/1	2	/1
500 lb	227 kg	700 lb	318 kg
250 lb	113 kg	250 lb	113 kg
20 ft	6.71 m	32 ft 1 in	9.78 m
2.0 mph	3.2 km/h	2.0 mph	3.2 km/h
0.5 mph	0.8 km/h	0.5 mph	0.8 km/h
25	5%	25	5%
0/7 ft	0/2.13m	0/7 ft 6 in	0/2.29 m
58/3	2 sec	53/3	4 sec
3°/	1.5°	3°/	1.5°
2°	/5°		-
15×5in	38×13 cm	15×5in	38×13 cm
	500 lb 250 lb 20 ft 2.0 mph 0.5 mph 25 0/7 ft 58/3 3°/ 2°	500 lb 227 kg 250 lb 113 kg 20 ft 6.71 m 2.0 mph 3.2 km/h 0.5 mph 0.8 km/h 25% 0/7 ft 0/7 ft 0/2.13 m 58/32 sec 3°/1.5° 2°/5° 2°/5°	$\begin{array}{c c c c c c c c c c c c c c c c c c c $

Power				
Power - FLA	24V DC (4×6	5V 210Ah)	24V DC (4×	6V 210Ah)
Power - Lithium-Ion	24V DC (1×2	.4V 90 Ah)	24V DC (1×	24 V 90 Ah)
Hydraulic tank capacity (E-Drive)	4 gal	15 L	4 gal	15 L

Weight⁽³⁾ and Floor Loading⁽⁴⁾

Weight	5,367 lb	2,434 kg	5,218 lb	2,367 kg
Weight max. (adding all possible options)	5,537 lb	2,512 kg	5,379 lb	2,440 kg
Tire load max.	1,909 lb	866 kg	2,227 lb	1,010 kg
Tire contact pressure	125 psi	864 kPa	146 psi	1,021 kPa
Occupied floor pressure	307 psf	14.72 kPa	210 psf	10.23 kPa

Sound and Vibration Levels

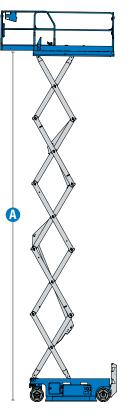
Sound Pressure level (ground workstation)	<70	< 70 dBA		< 70 dBA		
Sound Pressure level (platform workstation)	< 70 dBA		< 70 dBA			
Vibrations	<8ft 2 in/s ²	$< 2.5 m/s^2$	< 8 ft 2 in/s ²	$< 2.5 m/s^2$		

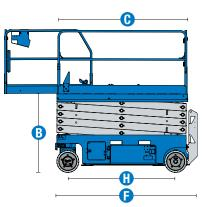
(1) The metric equivalent of working height adds 2 m to platform height. US adds 6 ft to platform height.

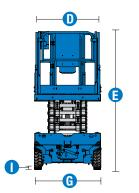
(2) Gradeability applies to driving on slopes and may vary depending on options and machine configurations. See operator's manual for details regarding slope ratings.
(3) Weight refers to standard configuration and may vary depending on options and/or country standards.

(4) Floor loading information is approximate and may vary depending on options and machine configurations. It should be used only with adequate safety factors.









Genie[®] GS[™]-3232 & GS-3246

SKU: Standard Model

• GS323201AE0004: GS-3232, E-Drive

SKU: Standard Model

• GS324601AE0002: GS-3246, E-Drive

* Build to Order

Op	tion availability S	S+	Bt0
	Standard FLA flooded lead acid batteries	V	V
	AGM Maintenance-free batteries	0	0
Vel	Lithium-Ion battery		0
Power	Drive cut-out while charging	0	0
	Power Inverter		0
	Rear recessed charger receptacle	V	V
	Folding rails, Full-height swing gate (GS-3246)	V	V
	Folding rails, Half-height swing gate (GS-3232)	V	V
	Slide out extension deck	V	V
	Air line to platform		0
	Automotive-style horn	0	0
-	AC power to platform	V	~
Platform	Descent, tilt and motion alarm	V	V
Ĕ	Diamond plate platform deck 🗸	V	V
E	Dual LED flashing beacons	V	V
	Electric horn	V	V
	Lanyard attachment points 🗸	V	V
	Platform control guard (PCON)	V	V
	Platform load sense system	V	V
	Proportional drive and lift	V	V
	SmartLink dual zone control system	V	V
	Lift Connect Telematics		0
	Lift Connect with Access Manager upgrade	0	0
	Biodegradable hydraulic oil		0
	Lift Guard White Noise Alarm	0	0
	Lift Tools Spill Guard (E-Drive)		0
	Auto leveling hydraulic outriggers (GS-3232)	V	V
<u>.</u> 0	Auxiliary platform lowering	V	V
Chassis	Driveable at full height (GS-3246 only)	V	V
, L	Dual front wheel sealed AC electric drive motors (E-Drive)	V	V
0	Electric brake release (E-Drive)	V	V
	On board diagnostic system with battery charge indicator	V	V
	Pothole protection	V	V
	Side and rear fork pockets	V	V
	Solid non-marking tires	V	V
	Tech Pro Link connector	V	V
	Tie-down and lifting points	V	~





Indoor & Outdoor Use Side Forklift Pockets

E-Drive



Genie Genuine Accessories⁽¹⁾

- Lift Tools Productivity Tools
- Lift Connect Telematics
- Tech Pro Link Handheld Device
- (1) More accessories available from Genie Genuine Parts.

Product specifications are subject to change without notice or obligation. Photographs and/or drawings herein are for illustrative purposes only. Refer to the appropriate Operator's Manual for instructions on proper equipment use. Failure to follow instructions in the Operator's Manual may result in serious injury or death. The only warranty applicable to our equipment is the standard written warranty applicable to the particular product and sale and we make no other warranty, express or implied. Products and services listed may be trademarks, service marks or trade names of Terex Corporation and/or their subsidiaries in the USA and many other countries. Terex, Genie, Quality By Design, Xtra Capacity, Lift Power, Lift Guard, Lift Tools, Lift Connect and Tech Pro Link are registered trademarks of Terex Corporation or its subsidiaries.



